SKD 51



Power Bridge Rectifiers

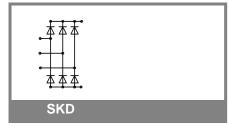
SKD 51

Features

- Glass passivated silicon chips
- Fast-on terminals for pcb solder or plug on connections
- Sturdy insulated metal base plate
- Low thermal impedance through use of direct copper bonded aluminum substrate
- Blocking voltage up to 1800V
- High surge currents
- UL recognized, file no. E63 532

Typical Applications*

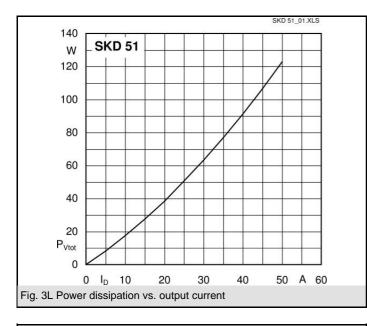
- Three phase rectifier for power supplies
- Input rectifier for variable frequency drives
- Rectifier for DC motor field supplies
- Battery charger rectifiers
- Recommended snubber network: RC: 0.1 μ F, 50 Ω (P _R = 1 W)
- For solder connection. Permissible current for plug connection see DIN IEC 760E and DIN 46249 part 1
- 2) Freely suspended or mounted on an insulator
- Mounted on a painted metal sheet of min.
 250 x 250 x 1 mm

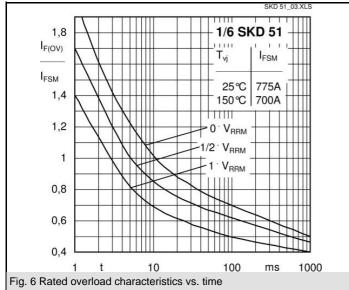


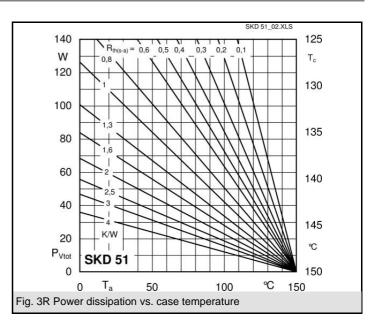
V _{RSM} V	V _{RRM} , V _{DRM} V	$I_D = 50^{1}$ A (full conduction) ($T_c = 127 \text{ °C}$)
500	400	SKD 51/04
900	800	SKD 51/08
1300	1200	SKD 51/12
1500	1400	SKD 51/14
1700	1600	SKD 51/16
1900	1800	SKD 51/18

Symbol	Conditions	Values	Units
I _D	T _c = 127 °C	50	А
5	$T_a = 45 \text{ °C}; \text{ isolated } ^2)$	7	А
	$T_a = 45 \text{ °C}; \text{ chassis } ^{3)}$	18	А
	T _a = 45 °C; R4A/120	27	А
	T _a = 45 °C; P5A/100	31	А
I _{FSM}	T _{vi} = 25 °C; 10 ms	775	A
	T _{vi} = 150 °C; 10 ms	700	А
i²t	T _{vj} = 25 °C; 8,3 10 ms	3000	A²s
l	T _{vj} = 150 °C; 8,3 10 ms	2450	A²s
V _F	T _{vi} = 25 °C; I _F = 75 A	max. 1,45	V
V _(TO)	T _{vi} = 150 °C	max. 0,8	V
r _T	T _{vi} = 150 °C	max. 8,5	mΩ
I _{RD}	T_{vj}^{3} = 25 °C; V_{DD} = V_{DRM} ; V_{RD} = V_{RRM}	max. 0,2	mA
	T _{vj} = 150 °C; V _{RD} = V _{RRM}	4	mA
t _{rr}	T _{vj} = 25 °C; I _F = I _R = 1A	5	μs
R _{th(j-c)}	per diode	1,1	K/W
	total	0,183	K/W
R _{th(c-s)}	total	0,1	K/W
R _{th(j-a)}	isolated ²⁾ (chassis ³⁾)	9 (3,15)	K/W
T _{vj}		- 40 +150	°C
T _{stg}		- 40 +125	°C
V _{isol}	a. c. 50 Hz; r.m.s.; 1 s / 1 min.	3600 (3000)	V
Ms	to heatsink	4,5 ± 15 %	Nm
Mť			
m		97	g
Case		G 51	

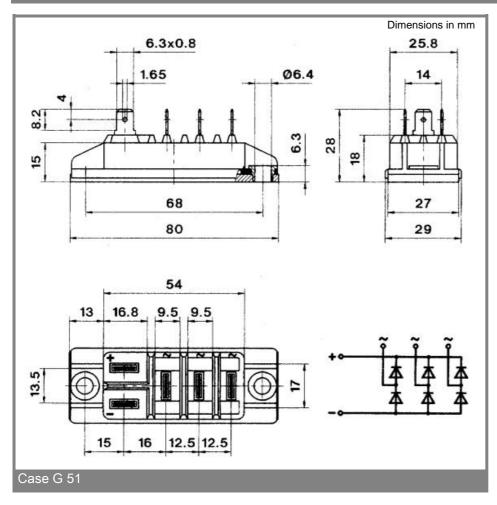
SKD 51







SKD 51



* The specifications of our components may not be considered as an assurance of component characteristics. Components have to be tested for the respective application. Adjustments may be necessary. The use of SEMIKRON products in life support appliances and systems is subject to prior specification and written approval by SEMIKRON. We therefore strongly recommend prior consultation of our personal.